

LAKE ORION TRUCK ACCESSORIES L.L.C.

289 N. M24 (Lapeer Road) Lake Orion, MI 48362

Phone: (248) 814-CAPS (2277) Fax: (248) 814-2278 Toll Free: 1-800-310-1301

www.lotaparts.net



LAKE ORION TRUCK **ACCESSORIES L.L.C.**

289 N. M24 (Lapeer Road) Lake Orion, MI 48362

Phone: (248) 814-CAPS (2277) Fax: (248) 814-2278 Toll Free: 1-800-310-1301

L.L.C. FOR THE FINISHING TOUCH

www.lotaparts.net



TONNEAU COVERS	3-13
TOWING	14-21
SUSPENSION	21-22
STEPS, BOARDS & BARS	23-36
GRILLE GUARDS	26
FENDER FLARES	37
BEDLINERS	38-39
CAB PROTECTION	40
STORAGE	41-43
CHROME ACCESSORIES	42
TOOLBOXES	42
MUD GUARDS	44
BED CAPS	45
WINDOW VISORS	46
BUG SHIELDS	47
FLOOR LINERS	48-49
SEAT COVERS	50
LIGHTING	51
REMOTE STARTS	52-53
EXTERIOR/INTERIOR ACCESSORIES	54-58





LOPRO AMERICA'S al SELLING ROLL-UP TONNEAU Truxedo LoPro Tonneau Cover

- Mounts on inside of bed for sleek, low-profile appearance
- Patented automatic tension control keeps cover looking great in any weather condition
- One finger release opens quickly and easily
- Installs in minutes with pre-assembled, quick attach cover system



TRUXPORT Truxedo TruXport Tonneau Cover

• Straight cross tubes roll up with the cover and provide a smooth, flat look when closed

• Easy, no drill clamps allow for a simple installation

• Patented automatic tension control keeps cover looking great in any weather condition.







Truxedo Sentry Tonneau Cover

- Industrial strength vinyl fabric
- Xtra-Low profile rails provide distinctive flush mount look
- Heavy duty matte black aluminum slats are pressure
- bonded to the fabric for additional strength and resiliency

 $\ensuremath{\cdot}$ Quick and easy installation with extra security latch for added protection



Truxedo Sentry CT Tonneau Cover

• Premium matte black woven fabric with dirt resistant characteristics to help stay clean longer

- Xtra-Low profile rails provide distinctive flush mount look
- Heavy duty matte black aluminum slats are pressure
- bonded to the fabric for additional strength and resiliency
- Quick and easy installation with extra security latch for added protection







Truxedo ProX15 Tonneau Cover

- Mounts on inside of bed for Xtra-low profile, flush mount look with stylish matte-black appearance
- Unique self-leveling design allows for more accurate installation
- Patented automatic tension control keeps cover looking great in any weather condition
- Installs in minutes with pre-assembled, quick attach cover system

DEUCE

Truxedo Deuce Tonneau Cover

- Dual bed access roll the cover towards the cab for full bed access or fold back front panel to access front cargo
- Mounts on inside of bed for sleek, low-profile appearance
- Patented spring tension self-adjusts to keep cover tight in fluctuating temperatures
- Installs in minutes with pre-assembled, quick attach cover system



Truxedo Elevate Rack System

Works with most tonneau covers that mount inside truck bed rails without overlapping stake hole pockets

 \bullet Adjustable rack design can be positioned from 18" to 28" for greater versatility and easier loading and unloading

- Made from rustproof aluminum with powder coat finish
- Perfect for kayaks, canoes, bikes, cargo baskets, roof-mounted tents and more



Truxedo LoPro Custom Cover

- Customized truck bed covers for classic and custom trucks
- Custom designed for use with toolbox
- Installs in minutes with pre-assembled, quick attach cover system











Extang Solid Fold 2.0 Tonneau Cover Extang Trifecta 2.0 Tonneau Cover

Great-looking finish matches your truck bed caps

 Patented front Jaw-Grip and rear EZ-Lock clamps work smarter not harder

• Exclusive sealing system provides the most weather resistant cover

• Exclusive lighweight material provides the ultimate in dent resistance and will not fade

• Sleek lines and soft curves create a smoother, more contoured, low profile appearance

- Easy to install no drilling and no rails
- Patented front Jaw-Grip and rear EZ-lock clamps work smarter not harder

 Strongest frame in the industry, made of lightweight aircraft grade-aluminum



Extang Solid Fold ALX Tonneau Cover

 Auto-latching system automatically secures cover into place when closed

• Lightweight, 1-inch thick EnduraShield panels provide strength and durability with a weight rating of 600 lbs. evenly distributed Extang engineered Secure Rotary Release Latching System is easy to operate and provides an added level of security

 Matte Black Textured Finish with powder coated aluminum frames & hinges for extra wear resistance

• Exclusive hard polymer rubber corners, hinge caps and snap-on seals helps resist from harsh weather



Extang ALX Tonneau Cover

 Same great features as the Trifecta 2.0 but with a Secure Rotary Release Latching system at the tailgate and an automatic latching feature

 Automatically secures in place as it makes contact with the bed, allows for quick close and latching of the cover without the aggravation of tailgate clamps

- Heavy-duty, Ancona pebble grained fabric protects
- your bed and precious cargo from water, dirt and dust

• Sturdy T-Handle cab clamps attach directly to your bed flanges and allows for quick cover removal for full bed use in seconds, without tools



c covers



Extang Xceed Tonneau Cover

- Flush mounted, hard-folding cover offers full bed access when open
- Aluminum panel construction and full perimeter frame provides exceptional durability

• Unique four-panel construction reduces overall height when open and quick release support rods to securely hold cover at an upright 90 degrees

• Dedicated to providing the ultimate in water resistance, the exclusive EnduraCoat covering and all new extruded side seals keeps water out and gear safe

• Matte black finish and textured powder coated aluminum frames and hinges for extra wear resistance and protection





TRIFECTA 2.0 Extang Trifecta Signature Series Tonneau Cover

• Sleek lines and soft curves create a smoother, more contoured, low profile appearance

- Premium, heavy-duty canvas tarp
- Easy to install no drilling and no rails
- Patented front Jaw-Grip and rear EZ-lock clamps work smarter not harder

• Strongest frame in the industry, made of lightweight aircraft grade-aluminum



Extang E-Series Trifecta Tonneau Cover

- Soft folding truck bed cover topped with durable vinyl
- Lightweight aluminum frame and heavy-duty support bows span the width of the truck for added durability
- Engineered with intuitive, spring-loaded tailgate clamps
- Fully assembled with a simple no tools required installation process, plus cover can be removed in minutes to maximize space for large cargo







HEAVY-DUTY PANELS FOLD UP FOR FULL BED ACCESS

PREMIUM-GRADE LINE-X® COATING

KEY FEATURES

- Ultra-Strong LINE-X[®] Coating Provides Superior Dent, Scuff & Ding Protection
- Dual Action Tailgate Seal for Easy Operation
- Stylish Matte Black Appearance
- Low-Profile Design
- Automatic Latching Panels
- 5-Year Warranty
- Made in the USA

LOW-PROFILE DESIGN AND DUAL ACTION TAILGATE SEAL



SWING AWAY, WORK OR PLAY

Imagine accessing your gear by simply pulling a release lever - without reaching over or climbing into your truck bed. UnderCover, maker of the most popular hard tonneau in the USA, brings you SwingCase. The most innovative and versatile truck storage box ever made. Built to last from lightweight, high impact, ABS plastic, SwingCase is tough, weather resistant and custom fitted to your truck. The box can easily be lifted out of the truck bed for quick removal. The SwingCase is a premium, affordable storage solution.











MATTE BLACK ALUMINUM PANELS FOLD BACK TO ALLOW FOR FULL BED ACCESS

KEY FEATURES

- Matte Black Finish
- Carpeted Under Panels for a Clean, Finished Look
- Dual Action Tailgate Seal for Easy Operation
 L-Rail Installation for a Quick and Precise Installation
- · Ultra Thick Aluminum Skins Provide Superior Resistance to Dents and Dings
- 5-Year Warranty

CARPETED UNDER PANELS FOR A CLEAN, FINISHED LOOK

BED RAIL LIGHTING SYSTEM





FOLD PANELS BACK FOR TWO SECURE, OPEN DRIVING POSITIONS

KEY FEATURES

- Low-Profile Design for a Sleek, Streamlined Look
 Three Secure Driving Positions for Enhanced Versatility
- Dual Action Tailgate Seal for Easy Operation
- Aluminum Top Skin •
- 100% Bed Access
- Easy, No-Drill Install
- 3-Year Warranty



BED RAIL MOUNTING SYSTEM EQUIPPED WITH RUBBER SEALS AND DRAIN TUBES



TWO SECURE RIDING POSITIONS





INNOVATIVE MATTE BLACK PANELS

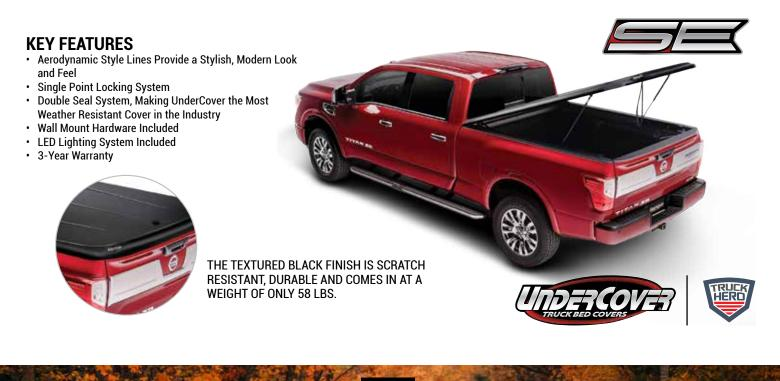
KEY FEATURES

- Innovative Matte Black Panels
- Easy 'on & off' Functionality
- Integrated Perimeter and Corner Seals
- Dual Hinge Seals
- 600 lb Load Capacity
- 3-Year Warranty



INTEGRATED PERIMETER AND CORNER SEALS

GM









Bakflip G2 Aluminum Hard Folding Cover

- Offers full bed access with a sleek, low-profile design
- Integrated buckle system allows driving with the cover folded, flipped up, or closed
- Patented latch system is concealed under the cover simply lock the tailgate to secure the contents of the bed
- Perfect cargo management solution and compatible with almost any truck bed accessory



Bak Revolver X4s Hard Rolling Tonneau Cover

- Top-to-bottom matte-black industrial grade vinyl for a sleek, stylish appearance
- Patented rotational locking rails secure the full length of the bed
- Integrated safety slat caps for protection when rolling
- Integrated bulkhead seal for superior sealing
- ${\boldsymbol{\cdot}}$ Durable strap and buckles to secure the open cover while driving
- $\mbox{\ }$ Automatic latch secures easily and releases from either side of the bed
- Full access to stake pocket holes for additional accessories





Bakflip MX4 Matte Hard Folding Cover

BAKFli

- Heavy-duty, all season truck bed cover designed to perform in the most extreme conditions
- Upgraded components provide enhanced resistance to the elements without compromising the sleek, low-profile look and feel
- Injection molded latch housing for long-term durability
- Durable Aluminum Matte finish panels provide advanced scratch and scuff resistancy



Bak RevolverX2 Hard Rolling Tonneau Cover

- Patented locking rails secure the full length of the bed
- Easy to use automatic slam latches
- Simple one handed operation with no lifting required
- Fast clamp on installation
- 100% access to bed in seconds
- Tough Security





RetraxPro MX Bed Cover

Combines industrial strength aluminum construction with an incredibly resilient matte finish

- Patented low-profile design that streamlines appearance while providing superior protection
- Cover stays flush to the rails which creates dependable seal and keeps the elements out to protect cargo
- ${\scriptstyle \bullet}$ Sealed ball-bearing roller system glides effortlessly along rail with
- convenient handle eliminating need for pull straps or springs • Key lockable in any position for flexibility in hauling

RetraxOne MX Bed Cover

- Matte Polycarbonate Bed Cover provides superior impact resistance
- Patented low-profile design that streamlines appearance while providing superior protection
- Cover stays flush to the rails which creates dependable seal and keeps the elements out to protect cargo
- Sealed ball-bearing roller system glides effortlessly along rail with convenient handle eliminating need for pull straps or springs
- Key lockable in any position for flexibility in hauling



RetraxPro XR Bed Cover

• XR Series combines the Pro MX with the integrated Trax Rail System that allows for unique and personal customization

Premium Aluminum series cover combines industrial strength

- aluminum construction with an incredibly resilient mate finish
- Patented low-profile design that streamlines
- appearance while providing superior protection
- Optimizes cargo capacity with the cover open or closed, providing the ultimate versatility in cargo
- management compatible with most T-slot accessories
- Sealed ball-bearing rollers mounted onto the aluminum support beams allow the cover to close effortlessly without the use of springs so no moving parts to jam, freeze or fail



Retrax IX Bed Cover

• Constructed of strong, aluminum slats and powder coated in a matte, textured black finish to withstand nature's toughest elements

- Features a custom spiral canister preventing wear and tear on the cover when rolled up
- Flexible hauling options with three customizable latching positions
- Utilizes bolt-on clamps to attach the cover to the
- bed rails for a simple, no-drill install within 30 minutes
- Quick-release handle allows the cover to easily glide on 4 sealed roller bearings to prevent binding and the need for maintenance









Access Lorado Roll-Up Tonneau Cover

• Low profile tonneau cover sits merely 1" above the truck box for smooth, clean look

• UV protected vinyl engineered to perform in both extreme hot and cold climates

 Patented Autolatch II Dual Locking system automatically secures when the cover is closed

 Hook and Loop system delivers high strength seal down the entire length of the side rails



Access Lomax Stance Folding Hard

Tonneau Cover

• Increased versatility and functionality to your pickup with the behind the cab design

 Black urethane tonneau cover enables secure storage when closed and full bed use when in the vertical position

 Constructed from strong aluminum alloy panels with aluminum channels and durable weatherproof seals

• Powder coated steel pivot links with rubber bushings and rooftop anchors prevent vibration noise and the cover from resting against rear window when vertical

• Multiple finishes available including Black Urethane, Black Diamond Mist & Carbon Fiber





Tonneau Cover

• Low profile design, lightweight hard tonneau delivers strength, security and style

· Easy to operate featuring a simple one person installation and removal

• Strong aluminum panels with durable, watertight hinges available in multiple finishes to perfectly complement your truck and OEM bed caps

• Extruded aluminum channels under the panels keep the hard truck bed cover rigid while reducing weight

• Multiple finishes available including Matte Black, Black Urethane, Black Diamond Mist, Diamond Plate & Carbon Fiber





Access LED Strip Access Cargo Lights

• Illuminate the darkest places utilizing waterproof LED strip lights

 Strong 3M adhesive provides a quick and easy installation to almost every surface

• Powered by 3 AA batteries or a 12v power source

 Applications include boats, RVs, trailers, truck beds, storage sheds, toolboxes and storage compartments

Retrieval Tool

· Easy way to reach cargo at the front of your pickup bed

 Manufactured from aircraft grade aluminum

 Convenient, multi-purpose tools are tough enough to handle large objects, yet light enough for anyone to use

Available in fixed or extendable



Curt Class I & II Hitch Receiver

- 1 1/4" Receiver tube opening
- Gross vehicle weight up to 3,500 lbs
- Up to 350 lb maximum tongue weight
- Precision robotic welding for superior strength & fit
- Powder coat finish
- Industry-leading safety & performance testing

Curt Class III Hitch Receiver

- 2" Receiver tube opening
- Gross vehicle weight up to 5,000 lbs
- Up to 500 lb maximum tongue weight
- Precision robotic welding for superior strength & fit
- Powder coat finish
- Industry-leading safety & performance testing



Curt Front Hitch Receiver

- Provides a convenient mount for plows & other accessories
- 2" Receiver tube opening
- Gross vehicle weight up to 5,000 lbs
- Up to 9,000 lb straight line pull capacity
- Precision robotic welding for superior strength & fit



Curt Class IV & V Hitch Receiver

- 2" or 2 1/2" Receiver tube opening
- Gross vehicle weight up to 20,000 lbs
- Up to 2,700 lb maximum tongue weight
- Precision robotic welding for superior strength & fit
- Powder coat finish
- Industry-leading safety & performance testing





The FIRST Name in Towing Products™



Premium steel construction offers robust 20,000-lb capacity

Features patent-pending ShockDrop technology to reduce jerking and jamming

 \bullet Reinforced head connection point for superior strength and peace of mind

• Easy, one-person installation and removal (fits industry -standard rails) 65% lighter than most traditional 5th wheel hitches

• Unique coupling system eliminates guesswork by offering visible contact surface

Curt E16 5th Wheel Hitch

- Pivots on dual axes for 10 degrees of lateral movement
- Automatically locks for easy, secure coupling
- Operates using a single handle, and features an anti-rattle skid plate to help reduce noise
- ${\scriptstyle \bullet}$ Compatible with kingpin extension boxes, including common pivoting pin boxes
- Mounts to all industry-standard base rails and offers four height
 adjustments to adapt to each unique truck bed



Curt 5th Wheel Bracket & Base Rails

- Available in custom, semi-custom & universal
- ${\boldsymbol \cdot}$ Can be used with all Curt and competitive 5th wheels, rollers, & goosenecks



Curt Powerride 30K 5th Wheel Hitch

- Tough, professional grade capacity and enhanced functionality
- Ergonomic, self-resetting handle for easier use from the side of the truck
 Multi-directional, cast yoke head for a smooth ride and less strain on the truck
- Constructed with a cast steel main body for dependable strength-tested and rated to 30,000 lbs GTW
- Fast, one-pin head removal makes moving easy with smaller, lighter pieces



Curt A16, A20 & A25 5th Wheel Hitch

- 16K, 20K or 25K Towing capacity
- Fast, one-pin head removal makes hitch removal easy
- Spherical axial bearing ensures smooth, quiet towing
- Dual jaws provide 360° kingpin contact
- Coupling indicators visible from vehicle cab
- Durable carbide powder coat finish
- Three height adjustment positions to adapt to each unique truck bed
- Mounts to all industry standard rails



Curt Gooseneck Hitch

- Up to 30K Gross towing weight
- Removable chrome 2 5/16" trailer ball
- Small 4" hole leaves bed flat and free of obstruction
- No welding or bed removal required
- Durable carbide powder coat finish
- Double lock pin security







Curt Ball Mount

- Available for 1 1/4", 2", 2 1/2", & 3" Receiver tube openings
- Various drop, rise & length sizes available
- Durable chrome or powder coat finish



Curt Hitch Ball

- Available in chrome, stainless steel or raw finish
 Various ball diameter, rise, shank length & shank
- diameter available
- Fine threads for more holding strength



Curt Hitch Pin & Clip

- Secures ball mounts and accessories to trailer hitches
- Bent handle for easy operation
- Available in zinc, chrome, stainless & black zinc



Curt Echo Brake Controller

Wireless brake controller plugs into 7-way Turns your smartphone into a brake controller interface - works with either Apple or Android

 Portable design for easy transfer between vehicles, and stores multiple vehicle-trailer profiles

- Bluetooth connection up to 50 feet
- Triple-axis, motion-sensing accelerometer



Curt T-Connectors

- Standard T-Connector pption
- Available with 4-way flat output
- State of the art surface mount technology (SMT)
- Available for most vehicle applications



- Bluetooth connection to control all brake settings from your smartphone
- Custom-designed app monitors brake activity and sends status updates
- Plugs in behind existing 7-way socket with USCAR connectors
- Waterproof enclosure seals and protects circuits against the elements

 Stores multiple trailer profiles - operates 2-8 trailer brakes at a time



Curt Wiring Adapters

Includes mounting brackets and hardwareAdds a 6-way or 7-way to your existing 4-way flat



Curt Assure Proportional Trailer Brake Controller

 Pressure-sensitive manual override button for precise braking power

• Large, high-quality 1-1/2"" OLED screen displays full text readout

- Triple-axis, motion-sensing accelerometer for highly responsive, smooth stops
- Sleek, low-profile design with tactile buttons
- Nine levels of sensitivity adjustment for varying loads or driving conditions



Curt Cargo Straps

- Perfect for securing cargo in trailers and truck beds
 Ratchet mechanism allows for greater tension on heavy loads
- Straps constructed from high-strength, woven nylon
 Available in assorted weight loads, widths and lengths

The FIRST Name in Towing ProductsTM

Curt Hitch Mounted Bike Rack

- Available for 2, 3 or 4 bike
- Tilts down for rear vehicle access
- Adjustable rubber cradles won't scratch bike frame
- Tray Style or traditional Arm Style

Curt Cargo Basket Style Cargo Carrier

- Heavy duty, all steel tubular construction
- 6" tall sides for added security
- Available with fixed or folding shank
- Hitch pin included





Curt Aluminum Cargo Carrier with Ramp

- Fully welded aluminum construction with durable carbide black powder coat finish
- Mounts into any 2" x 2" receiver tube opening
- Rated to carry up to 500 lbs
- Available with optional built-in three position ramp can be extended, folded vertically, or stowed in the carrier



Curt Rockerball Cushion Trailer Ball

- Dynamic trailer ball featuring ShockDrop technology
- Dampens jerking and jarring from bumps and potholes for smoother towing
 Cushioned isolators reduce rattling and vibration for a more comfortable ride
- Retrofits onto most existing ball mounts to improve current towing experience

Curt Rebellion XD Adjustable Cushion Ball Mount

- Dynamic, adaptive suspension ball mount featuring ShockDrop technology
- Dampens jerking and jarring from bumps and potholes for smoother towing
- Increases driver controls by reducing tendency for trailer sway

Adjustable, six-position head for precise leveling with different trailers 6"
maximum drop



Curt Trutrack Weight Distribution System

 Integrated sway control actively resists sway and levels the vehicle and trailer

- Welded head with cast pieces
- provides solid spring bar attachmentUses spring & cam system with
- hardened components, instead of
- Metal frictionFits virtually all A-frame trailers



Curt Rambler Steel Tow Bar

- Non-binding latches for easy release on uneven ground
- Automatic, hands free locking mechanism ensures you are ready to
- tow • Extended arm length for extra hookup
- radius and clearance • Rigorous physical testing for proven
- safety and performance





AMERICA'S FAVORITE FIFTH WHEEL HITCHES



COMPANION[™] SINGLE-POINT

The **<u>Companion</u>[™]** adored by RVers, was designed to address the issue of sloppiness in hitches. The result is a quiet, cushioned ride that is free of jerking. And it's removable. Free up your truck bed when you're not towing.

COMPANION[™] SLIDER

The **Companion Slider™** has all the benefits that customers love about our Companion, but adds the additional turning clearance you might need with a short-bed truck. It has an automatic latch in both directions and 12" of rearward travel. It uses the same cushioned coupler as the original Companion, with cam operated jaws that eliminate binding. And it's removable, with no rails left in the bed when you're not towing.





COMPANION[™] FOR FORD, GM & RAM PUCKS

The <u>Companion for Ford Pucks</u>, <u>Companion for Ram Pucks</u>, <u>and Companion</u> <u>for Chevrolet/GMC Pucks</u> have all the benefits that customers love about our Companion, but it's designed to work with the factory hitch platform.

It uses the same cushioned coupler head as the original Companion, with cam operated jaws that eliminate binding. And it's removable, with no rails left in the bed when you're not towing.

PATRIOT RAIL-MOUNTED

The <u>Patriot Series</u> is our rail mounted line-up of fifth-wheel hitches. Designed as a lighter-weight alternative to the Companion, with many of the same great features.







TOW & STOW ADJUSTABLE BALL MOUNT

The Tow & Stow is adjustable in height and has multiple ball sizes. By pulling two pins, the hitch can be stowed out of the way.

- Steel construction with black powder coat, chrome or Browning logo
- Available in 2", 2.5" and 3" shank sizes
- Easily stows under the vehicle when not towing

HEAVY-DUTY BALL MOUNTS HIGH GLOSS POWDER COAT FINISH

- 16,000 lb GTW with either 2", 4" or 6" drop
- 2" and 2.5" shank sizes available





REDUCER SLEEVES

- Adapter slides directly into hitch or onto shank of hitch accessory
- Reduces 2.5" receiver to 2" receiver, or from 3" to 2.5"
- · Adapter stops when flush and holes are aligned, cutout notch allows removal with a screwdriver
- Rotate 90 degrees for different truck hole depths







Solid, machined 2-5/16" ball

- Durable, powder-coat finish
- Only 4" hole in the bed
- Bolts to existing holes in the frame with no drilling or welding
- Flexible latch pin handle attached to a spring loaded, 5/8" steel locking pin that goes completely through the ball
- Limited Lifetime Warranty

EXTEND-A-GOOSE OFFSETS TRAILER 10"

- Self-aligning coupler design
- Heavy wall tube with internal gussets provides maximum strength
- Easier hook ups with more clearance at the tailgate and trailer
- Fits all standard 4" I.D. round trailer tubes
- Funnel shaped coupler assists in aligning the trailer with the hitch.
- Accommodates padlock for theft prevention

4 INCH EXTENDER

OFFSETS BALL 4"

- An accessory to the Turnoverball®
- Moves pivot point rearward four inches
- Removable
- Made from 3/4" steel plate



AND SAFETY CHAIN KIT for use with factory towing systems

OEM BALL



The grip latch handle keeps your hands grease-free, while the ultra-heavy-duty construction and safety chains give you peace of mind with your OEM setup.



STROMBERG CARLSON PRODUCTS INC.



Stromberg Carlson Vented Tailgates

- Open design improves vision
- Heavy duty steel tubing
- Reduces drag on truckbed
- Improves handlingCustom fit
- Custom III



Stromberg Carlson Louvered Tailgates

- Composite steel and plastic construction with single hand release
- Reduces drag on truckbed and improves handling
- Custom fit
- Black finish or can be painted to match your vehicle for a custom look



CIPA Custom Towing Mirrors

- Designed to fit over existing mirror with wedge lock security
- Custom design ensures a perfect fit, and no annoying vibration
- Easy install with no tools required
- Does not obstruct existing mirror
- Sleek custom design compliments the existing mirror



CIPA Clip-on Towing Mirror

- Universal application and position
- Clips directly onto existing mirrors for quick setup with no tools required
- Extends your towing vision up to 7"
- Adjustable arms fit tight on any mirror for a steady vibration-free ride
- ${\boldsymbol{\cdot}}$ Good, economic alternative to expensive towing solutions



• Patented Aeon rubber springs engineered to absorb road shock providing comfort and stability

- Improves ride and handling while eliminating trailer sway and roll
- Easy Bolt-On & Pop-In installation







A Complete Line of Adjustable Air Spring Kits and On-board Compressor Systems

NEW PRODUCTS



WirelessAir[™] Tank + EZ Mount[™] P/N 74100EZ

Factory-assembled mounting system with the added convenience of a 2-gallon auxiliary air tank



handheld controller or free app Air up and air down with the



LoadLifter 7500 XL[™] Ultimate

57500 Series

Leveling Loads With Less Pressure for a **Better Ride Quality**

For 3/4 and 1-ton trucks + Up to 7,500 lbs. of load-leveling capacity*



Now with internal jounce bumper









60DAY

MONEY BACK

Quality Load Support Products That Fit, Work and Last. We Guarantee It!



*Never exceed manufacturer's Gross Vehicle Weight Rating | California: 🛆 WARNING: Cancer and Reproductive Harm – www.P65Warnings.ca.gov





Steelcraft 3["] Round Side Bars

- Manufactured using high quality 304 polished stainless steel
- Available in T304 polished stainless steel, black e-Coat mild steel, or T304 polished stainless steel with stainless steel brackets
- Easy, no drill installation
- Textured polyethylene step pads mounted into stamped recesses for slip-free stepping
- Custom mounting brackets

Steelcraft 4["] Oval Side Bars

- Unique beveled end caps are beautifully blended in to the side bar tube for a clean, streamlined look
- Available in 304 stainless steel or black mild steel in a sleek fine textured finish
- New stylish step pad bridges over the top of the 4" oval tube
- Custom brackets included



Steelcraft 4X Series 4["] Oval Side Bars

- Modern, stylish, and functional all in one
- Available in T304 polished stainless steel, black e-Coat mild steel, or T304 polished stainless steel with stainless steel brackets
- Textured polyethlene step pads mounted into stamped recesses for slip-free stepping
- Custom mounting brackets for a no-drill installation



Steelcraft 4X Series 4["] Oval Blackout Side Bars

• Manufactured using high quality polished stainless steel that is dipped, e-coated, and powder coated

- $\mbox{ \bullet}$ Texture Matte Black finish without the worries of rust and corrosion
- Easy, no drill installation
- Textured polyethylene step pads mounted into stamped recesses for slip-free stepping
- Custom mounting brackets





Steelcraft 5["] Oval Side Bars

 Great look while providing an extra boost to get in or out of your vehicle

• Available in T304 polished stainless steel or black e-Coat mild steel

• Textured polyethlene step pads mounted into stamped recesses for slip-free stepping

Custom mounting brackets for a no-drill installation

Steelcraft Premium 5["] Oval Side Bars

- Practical and stylish design provides exceptional boost into vehicle
- Available in T304 polished stainless steel or black e-Coat mild steel

• Textured polyethlene step pads mounted into stamped recesses for slip-free stepping

• Custom mounting brackets for a no-drill installation



Steelcraft HD Elevation Replacement Bumpers

 Crafted from durable flat steel guaranteed to provide superior protection

• Front bumper is winch and 20" light bar ready while retaining factory • Custom heavy duty vehicle specific brackets included fog lights and license plate

- Rear bumper add protection along with a convenient large built-in step to access truck bed
- E-coated and powder coated with Texture 1 Matte finish



Steelcraft STX100 Step Board

- OEM Style board enhances the appearance of vehicle
- Full length HD extruded aluminum for added strength
- Polished stainless steel protective side trim with full 6" black nonslip step surface







Steelcraft STX400 Step Board

• Features extruded aluminum body for ultra-light weight and aircraft quality strength

- E-coating and powder coating provide years of durable finish and superior corrosion resistance
- Aggressive 5" custom polyethlene step pads
- Available in black or stainless
- Includes custom mounting brackets



Steelcraft STX500 Step Board

• 6" width matches OE running boards and formed structure adds strength and durability

- Available in black powder coat or brilliant polished stainless steel
- Connects to OE vehicle mounting locations for ease of installation
- Textured full width step pad for secure footing
- Available in several lengths for a custom match to today's trucks



Steelcraft STX600 Step Board

• Heavy duty 14-gauge, precision stamped carbon steel deck features agressive traction lugs designed for maximum footing in all weather conditions

- Full 6.5" step surface for comfort and security
- Fully E-coated to resist rust and corrosion
- Deck surface features 1-piece stamped end caps welded di-
- rectly to the deck to deflect road debris away from the vehicle
- Available in multiple lengths to fit most popular trucks and vans



Steelcraft STX700 Drop Step

Modular, Aluminum drop steps that allow flexible conversion from nerf bars to rock sliders by removing the easy bolt on drop steps
Precision extruded aluminum tube body engineered for strength, yet light weight

- Full length mounting channels for easy installation and customizable step location
- Bolt-on adjustable drop step surface that feature reverse punch plate for maximum traction
- E-coated to resist corrosion then powder coated in a fine-textured black finish for long life and rust-free performance



Steelcraft HD Grille Guard

• Heavy-duty one piece construction wrap-around design keeps entire front end and headlights protected

- Punched plate grill
- Built strong and can take a beating
- Available in black eCoat

Steelcraft Grille Guard

- Heavy-duty one piece construction
- Protective rubber stripping
- Pre-drilled holes for auxiliary lights
- Removable headlight covers
- Easy no-drill installation
- Available in black eCoat or T304 polished stainless steel



Steelcraft LED Bull Bar

 \bullet Heavy-duty one piece construction with high quality 3" diameter tubing

- \bullet Includes 20" LED light bar delivering 4500 lumens in a bright flood beam pattern
- Integrated removable skid plate
- Easy no drilling or cutting installation
- Available in black eCoat



Steelcraft Bull Bar

 \bullet Heavy-duty one piece construction with high quality 3" diameter tubing

- Pre-drilled holes for auxiliary lights
- Integrated removable skid plate
- Easy no drilling or cutting installation
- Available in black eCoat or T304 polished stainless steel





Side Entry Steps"

Luverne Side Entry Steps

- High-polish stainless steel 7" step with contoured plastic end caps
 Easy, no drill installation on most models
- Brackets are pre-installed at factory on most models
- Available in polished stainless or textured black powder coat in custom sizes to fit a wide range of applications



Luverne Mega Step

- High-polish stainless steel with full-length, non-slip rubber step
- Extruded aluminum core for superior strength
- Features a 6.5" x 3" Step with a full 5" of step width
- Universal board lengths to fit a wide range of vehicles
- Brackets are black powder coated, high-strength steel
- Vehicle specific brackets sold separately




Luverne Grip Step

 \bullet Features a 7" x 2.5" aluminum step with durable black powder coat finish

- Innovative step design for added traction and safety
- Textured black ABS plastic end caps
- Universal board lengths to fit a wide range of vehicles

Vehicle specific brackets are made of black powder coated high strength steel



Luverne Slimgrip 5["] Running Boards

 \bullet Feature 4 3/4" wide tread to provide maximum traction and durability for safe entry and exit every time

- Sleek profile and angular endcaps give them an aggressive look to complement an offroad truck
- Lightweight non-corrosive aluminum with a highly durable textured black powder coat finish

• Vehicle-specific brackets to ensure a custom fit and no drill installation on each application



Luverne O-Mega Step II

- Features a 6" by 2.75" anodized T-6 aluminum oval step.
- Available in textured black or silver powder coat
- Universal board lengths to fit a wide range of vehicles
- Brackets are black powder coated, high-strength steel
- Vehicle specific brackets sold separately
- Tough aluminum step pads have protruded circular treads that will not wear or crack

End Caps are made of paintable TPO Plastic for a modern look



Luverne Regal 7" Oval Step

- The largest oval step on the market features high-polish stainless steel 7" oval with contoured, factory installed plastic end caps
- Features a 7" wide step with factory installed non-skid step pads
- Universal board lengths to fit a wide range of vehicles
- Vehicle specific brackets and stainless steel fasteners allow for easy, no-drill installation on most models





N-Fab Nerf Steps

Patented N-Fab hoop step design features a 3" main tube diameter
Fits tight to the vehicle body for a clean, modern style

 \bullet Fully welded 1-piece construction for strength, long lasting durability, and ease of installation

Available in Cab length, Wheel to Wheel, and Bed Access configurations

• Drop down step design and location is engineered to allow for ease of access on stock or lifted vehicles



N-Fab Predator Pro Step

- 100% Aluminum construction for long-lasting durability and corrosion resistance in the toughest environments
- Engineered aluminum extruded main bar with aluminum end caps fit tight to the body creating the ultimate in clean style
- Patented drop down hoop step with new larger step area for ease of access for stock or lifted vehicles
- Fully welded 1-piece design for strength and ease of installation



N-Fab Podium Step

- Main tube fits high and tight to the vehicle body
- Stainless steel construction in either high polish finish, or textured black powder
- Drop down step design and location is engineered to allow for ease of access for stock or lifted vehicles
- Fully welded 1-piece design for strength, long lasting durability and ease of installation
- Available in cab length and wheel to wheel with bed access configurations



N-Fab EpYx Step

• Modern angular design that fits tight to the vehicle body for a modern clean look featuring a full steel construction for strength and durability

- Available in textured black powder coat finish
- Drop down step positioned at each door with expanded step plate for ease of access on stock or lifted vehicles
- Installation made easy with new modular brackets allowing for simple adjustment for perfect fit





N-Fab Growler Step

- Aggressive tread design allows for traction in any condition
- 7" wide aluminum board and end caps for long lasting durability
- Available in textured black powder coat finish
- Bolt-on brackets make installation quick and easy



N-Fab Roan Running Board

• Constructed using a sturdy 1.75" perimeter tube supporting a fully-welded 12 gauge steel top plate.

 \cdot Fully-welded heavy-duty steel tubing frame and top plate offer superior strength and durability-load tested to 475 lbs

 \cdot Xtra large 5.5" x 21" louvered step plate positioned at each door allows easy and secure vehicle access in any weather condition

 Adjustable mounting system designed for versatile fitment on stock or lifted vehicles





N-Fab RKR Rails and Step

• Rails are fully welded to provide maximum strength as well as treated inside and outside to resist rust and corrosion

- Patented detachable step option allows ease of access and installation
- Standard color textured black powder coating
- using N-Fab's 3-stage powder coating process

 \bullet Rails have optional drop-down steps that are sold separately in pairs for a unique look

N-Fab Prerunner Front Bumper

• Front bumper follows the line of the truck to create an extremely clean and aggressive pre-runner look

- Multi-mount system allows for a various combination of LED lights
- Two part system with bumper aluminum lower skid plate
- Available in standard gloss black or textured black powder coating, using N-Fab's 3-stage powder coating process









Aries 3["] Round Side Bars

Available in 304 stainless steel or black E-coated carbon steel
Mount with strong, vehicle-specific carbon steel brackets using pre-existing factory holes - no drilling required

• Custom designed for each vehicle with custom bends and custom-placed step pads for the best possible fit

Aries Big Step 4["] Round Side Bars

- Bold 4" diameter design accent larger, lifted vehicles
- Lightweight aluminum construction is strong, rust-free and 40% lighter than carbon steel.
- Finished in durable, textured black powder coat to maximize corrosion resistance while maintaining a clean, finished look
- Unique bends to contour to the body of the vehicle





Aries 4["] Oval Side Bars

- Available in 304 stainless steel or black powder coat carbon steel
 Mount with strong, vehicle-specific carbon steel brackets using pre-existing factory holes no drilling required
- Custom designed for each vehicle with custom bends and custom-placed step pads for the best possible fit
- Raised step pads offer wide, flat stepping surface that is textured making it resistant to slips and skids

Aries 6["] Oval Side Bars

- Available in polished stainless steel or semi-gloss black aluminum
- OE styling to complement any vehicle
- Equipped with hard ABS plastic end caps for a finished look along with protecting interior from rust and corrosion
- Four standard lengths available 53", 75", 85" and 91"
- Vehicle specific brackets sold separately
- Extra wide, non skid step pads provide a generous 5" width for comfortable footing





Aries RidgeStep 6.5" Running Boards

• All steel construction with durable textured black powder coat finish

• High-strength steel mounting brackets provide a solid step, while the non-skid, stamped steel treads never crack or fade

• Vehicle specific brackets with track mounting system for a precise fit

• Welded end caps complement contours of the vehicle

Aries AeroTread 5["] Running Boards

• Vehicle specific fit, curved edges, tapered ends and aerodynamic tread pattern add a modern accent to any SUV

• Aluminum base provides solid, lightweight, rust-free step and is covered in a front trim piece

Offered in polished stainless steel or black powder-coated stainless
 steel

• Hard plastic treads feature textured pattern on the entire board for a total non-skid surface



Aries AdvantEdge 5.5["] Side Bars

 \bullet 5.5" angular, eight sided tube profile and octagonal grid tread offer a fresh look to complement today's truck

• Aluminum alloy construction is strong, lightweight, rust-free, and has no plastic parts to avoid cracking or fading

Vehicle specfic brackets with track mounting system for a precise fit

Offered in carbide black powder coat and chrome powder coat



Aries Rocker Steps

 ${\boldsymbol \cdot}$ Wide, flat profile mounts high to clear brush, and other off-road obstacles

• Welded top plate provides a convenient, comfortable 3" wide step up into the vehicle

• All-steel construction, double-tube layout, welded mounting brackets and textured black powder coat for long-lasting durability



Series



Raptor 5" OE Style Full Tread Running Raptor 6.5" Sawtooth Running Board

- Step treads along entire length of board
- Aluminum construction
- 400lb weight rating
- Black textured finish
- 10-year finish warranty



Board

- Reverse punched serrated holes for maximum grip
- Aluminum construction
- 400lb weight rating
- Black textured finish
- 10-year finish warranty



Raptor 6" OEM Style Running Board

- Slip resistant step treads
- Aluminum construction
- 400lb weight rating
- Black textured finish or Brushed aluminum finish
- 10-year finish warranty



Raptor 5" Tread Step Running Board

- Full length tread style step pad
- Aluminum construction
- 400lb weight rating
- Black textured finish
- 10-year finish warranty



(apt Series



Raptor 5" Oval Style Running Board

- Classic oval style with modern angled end caps
- Aluminum construction
- 400lb weight rating
- Black textured finish
- 10-year finish warranty



Raptor 4" & 5" OE Curved Oval

- 30 degree curve at both ends
- 4" and 5" wide options available
- 500lb weight rating
- Black E-Coated 10 year finish warranty
- Stainless steel Limited lifetime finish warranty



Raptor RT Step

- Unique angled drop step design
- Slotted steps allow for grip & drainage
- Cold rolled 10 gauge steel construction
- 500lb weight rating
- Black E-Coated Finish 1 year finish warranty



Raptor RT Gen 2 Step

- 30% longer and wider than the original RT Step
- Slotted steps allow for grip & drainage
- Cold rolled 10 gauge steel construction
- 500lb weight rating
- Black E-Coated Finish 10 year finish warranty





Westin eSeries 3["] Round Step Bars

- Available in stainless steel or black powder coated mild steel
- Easy, bolt on installation no drilling required
- Recessed step area
- Custom designed vehicle specific applications



Westin Sure Grip Running Boards

- Available in brite, brushed or black finish
- Extruded aluminum board with slip resistant rubber step area
- Molded end caps
- Universal board lengths
- Vehicle specific bracket kits sold separately
- Cradle mounted boards



Westin HDX Grille Guard

- Full "Punch Plate" grille
- 2" tube, full wrap around wings with one piece welded uprights
- HD rubber upright strips
- 1.25" tube for support wings
- Available in stainless steel or black powder coat mild steel
- Also available in Winch Mount style which includes winch tray and accommodates most manufacturer winches

Westin Premier 6["] Oval Tube Step

- Available in stainless steel or black e-coated mild steel
- Easy, bolt on installation no drilling required
- Universal board lengths
- Vehicle specific bracket kits sold separately
- 6" wide oval tube with 5" wide step pad area
- OE style finished look



Westin Molded Running Boards

- Available in black finish
- OE style design
- UV resistant black molded polymer step
- Extruded aluminum base board
- Universal board lengths available with or without lights
- Vehicle specific bracket kits sold separately
- Cradle mounted boards



Westin R7 Nerf Step Bars

Available in stainless steel or black powder coat finish

- OE style design
- Feature oversized step pads and OE style traction grooves
- Injection molded polymer step pad
- Recessed board design conceals brackets
- Includes injection molded bracket covers



AMP POWErStep

Amp Research Power Step

• Out of sight design automatically extends when any door is opened and retracts when the doors are closing

- Heavy-duty construction supports loads up to 600 lbs each side
- High-strength, die-cast, aluminum alloy components
- High-traction stepping surface for all-weather performance
- Heavy-duty, weather-proof motors with pinch-proof auto-stop technology



Amp Research BedStep

• Flip Down Bumper Step gives easy access to the truck bed when tailgate is open or closed

- Heavy-duty construction supports loads up to 300 lbs
- Die-cast, aluminum alloy components anodized and Teflon coated to resist corrosion
- Precision stainless steel pivot pins for rock-solid stability
- High-traction, all weather, composite step pad



Amp Research BedStep2

- Flip Down Box-Side Step mounts to either side of truck bed giving easy access to tools and cargo
- Heavy-duty construction supports loads up to 300 lbs
- Die-cast, aluminum alloy components anodized and Teflon coated to resist corrosion
- Precision stainless steel pivot pins for rock-solid stability
- High-traction, all weather, composite step pad



CARR Super Hoop Steps

- Available in polished aluminum, black or titanium silver finish
- Strong construction using durable aluminum alloy
- Non-slip tread pattern
- Corrosion resistant
- Easy installation



WeatherTech[®] WeatherTech BumpStep

- Defends bumpers from rear end accidents, dents and scratches
- Use as a step to reach vehicle roof or bed access
- Measures 12" wide
- XL Version measures 24" wide





Lund 4["] Oval Straight Nerf Bars

• 4" oval step provides extra-wide stepping area for solid traction and stability

• Rugged 304 stainless steel, and powder coated mild steel stands the test of time

- Ultra-smooth finish repels dirt and grime
- Customized to fit trucks and SUV's
- Pre-assembled for easy installation all mounting hardware included



Lund 4["] Oval Curved Nerf Bars

• 4" oval step provides superior durability and functional flair with a curved style

- Marine grade 304 stainless steel, or black powder coated mild steel stands the test of time
- Non-slip, flat step pads provide traction for safe footing
- Customized to fit trucks and SUV's
- Pre-assembled for easy installation all mounting hardware included





Lund 5["] Oval Straight Nerf Bars

• 5" oval nerf bar combines style, strength, and functionality for a modern OE look

• Tough 304 stainless steel, and powder coated mild steel stands the test of time

- 5" oval step creates safe, sure stepping surface
- Customized to fit trucks and SUV's
- Pre-assembled for easy installation all mounting hardware included



Lund 5["] Oval Curved Nerf Bars

• 5" oval step provides superior durability and functional flair with a curved style

- Marine grade 304 stainless steel, or black powder coated mild steel stands the test of time
- Non-slip, flat step pads provide traction for safe footing
- Customized to fit trucks and SUV's
- Pre-assembled for easy installation all mounting hardware included









POCKET STYLE FLARES



OE STYLE FLARES



EXTEND-A-FENDER FLARES

CUT-OUT FLARES

Bushwacker Fender Flares

• Four unique styles to suit the look of your truck: OE Style flares offer the factory look in an aftermarket flare; Extend-a-Fender are great for larger wheel and tire packages; Pocket Style give the bold look of pockets without drilling or cutting; and Cut-Outs are designed for the most agressive wheel and tire packages around

- Exceptional protection against debris scratching or denting your truck or Jeep.
- Made of heavy-duty Dura-Flex material
- Easy to install





EX FLARES

RX FLARES

SX FLARES

Lund Fender Flares

• Three unique styles: SX-Sport Style for a low-profile integrated original equipment (OE) style; EX-Extra Wide style for larger tire and wheel packages; and RX-Rivet Style for a bold and agressive, eye catching design

- UV resistant to protect against fading
- Available in smooth black finish, or black textured finish, both paintable
- Tough and durable Tri-Flex ABS thermoplastic
- Gives your truck or SUV improved protection against rocks and debris
- Easy no drill installation utilizing factory attachment locations







Rugged Liner Bedliner

• Tough affordable bed protection in under the rail or over the rail option

Non pooling skid resistant floors

- Tough, patented front corners and side walls with uniform wall thickness
- 2"x4" inserts to permit two-tiered stacking
- Tailgate liner included

Husky Liners Rubber Bed Mat

- Rubberized DuraGrip HD surface protects truck bed from damages or dings
- Anti-skid surface keeps everything in place protecting your cargo
- Air Dry Nibs elevate Bed Mat allowing air to pass through and dry moisure out



Rugged Liner Rear Wheel Well Liners

- Enhance your truck's appearance with an added bonus of protection
- Easy to install
- $\ensuremath{\cdot}$ Gives the truck a more finished look
- Protects against damage from rocks, dirt, salt and road debris



Husky Liners Rear Wheel Well Guards

- $\ensuremath{\cdot}$ Guards wheel well from rust and decay caused by rocks, dirt, salt and debris
- Durable, impact resistant all-weather thermoplastic material
- Quick and easy to install







Bedrug Bedliner

- Innovative and unique truck bedliner
- Rugged construction handles heavy cargo
- Bleach, oil and even battery acid washes off
- Comfortable, knee friendly 3/4" cushioned floor
- Anti-skid surface prevents cargo from shifting
- Engineered for exterior use
- Stain & UV resistant
- · Easily cleaned with just water



WeatherTech TechLiner

- Custom fit solution for protecting and preserving pick up truck beds
- "Soft touch" material helps prevent cargo from shifting
- Durable, flexible & UV resistant
- Seamlessly lines the truck bed
- Tailgate liner also available







Bedrug Bed Mat

- Ultra Tough 100% Polypropylene product
- Slip and skid resistant fiber
- Superior comfort cushioned and knee friendly
- Waterproof, chemical & stain resistant
- Designed for exterior use will not absorb water



Bedrug XLT Bed Mat

- Ultra Tough 100% polypropylene product
- Slip and skid resistant, giving you a flat working surface
- 3/4" thick padded floor gives you impact protection
- Integrated tailgate gap guard hinge keeps debris out of our truck bed
- Waterproof, chemical and stain resistant





Backrack Truck Rack

 \cdot The original BACKRACK maintains your truck's stylish good looks while providing strength and functionality.

 \cdot Cab guard protectors mount to existing stake pockets at the front of your bed to protect your cab from damage by large, heavy cargo shifting.

 \cdot Reinforced steel construction ensures high strength and rigidity and a protective layer of black powder coat resists scratches, chips and corrosion.

 \cdot Provides a practical tool to carry ladders and long loads, secure shifting cargo and has the ability to mount most any type of light or accessory to it.





Backrack Hardware Kits

 Vehicle specific hardware kits designed to utilize existing stake pockets wherever possible

• Consists of a rail mount bracket and rail plate that adds strength to the sheet metal bed rail of the truck

 \cdot Rail plate provides a solid base on which to secure the cab guard assembly



Backrack Toolbox Installation Kit

 No Drill installation kit designed to accommodate a standard 21" cross bed Toolbox

• Toolbox sits on top of the Toolbox Bracket which allows the Toolbox to slide forward so bed space is not wasted

• Toolbox is secured to the Toolbox Bracket by drilling sheet metal screws thru Toolbox into the top of the Toolbox Bracket



Backrack Tonneau Cover Adapter

Designed for tonneau covers that clamp to the inside rail of the trucks bed rails
Made with reinforced steel construction, which ensures high strength and rigidity
Protective layer of black powder coat to resist scratches, chips, and corrosion



Backrack Utility Light Bracket

- Utility light bracket 16" by 7" rectangle with center mount
 Constructed of reinforced steel, which ensures high strength and
- rigidity
- · Clamps to flat bar on horizontal assembly
- \cdot Hole in base to run wiring through
- \cdot Can be used with Safety Rack by utilizing longer bolts



Backrack Landscape Tool Holder

- \cdot Landscape tool holder attachment fits 5 tools
- \cdot Clamp on universal fit for all racks
- \cdot Kit includes 4 clamps, fasteners, and 2 horizontal tool holders



Decked Cargoglide Bed Slide

- Sliding tool box that makes loading, unloading and accessing your tools and gear safe, easy and fast
- Tray rolls on heavy-duty bearings actuated by a single-handed latch
- Constructed with heavy-gauge, powder coated American steel and industrial grade marine plywood coated with a thermoplastic top sheet
- Available in 70% or 100% extension options with 1,000lbs, 1,500lbs or 2,200lbs tray capacity



Rhino-Rack Crossbar Roof Rack

- · Roof rack system tailored to suit your specific vehicle
- Designed for all roof types including bare roof, fixed point mount, rail
 mount or gutter mount
- Various types of cross bars available including Vortex,
- Heavy Duty and Euro style depending on intended use
- Bar Styles include Flush providing a stylish design or Overhang allowing for additional storage space

🕅 RHINO-RACK

Rhino-Rack Cap/Topper Rack System

• Roof rack system tailored to suit the most popular cap/topper and trucks on the market

• Wide range of leg and bar options to meet a variety of situations and ensure your load is level and safe

Mounts include Cap Topper Mount, Quick Mount or Artifical Gutter Mount



Rhino-Rack Kayak Carrier

Large range of Kayak and Canoe carriers are perfect for all type of water craft

- · Fit a variety of hull shapes with perfect hull contact
- Marine grade felt lined rear cradles for maximum hull protection
- Various carrier options hold up to 4 kayaks



Rhino-Rack Hitch Mounted Bike Carrier

- Hitch mounted carrier fits up to two bikes
- Adjustable cradles designed to fit all types of bike frames
- Carriers fit up in 2 inch hitch receiver
- Foam padding for extra protection
- Folding top arm and pull latch for access to rear lift gate on vehicles





Decked Drawer System

Two full-bed length drawers provide segmented, easy to access storage
 Deck sits above wheel wells maximizing truck bed's surface area, still

- providing easy access to smooth rolling storage drawers underneath
- No drilling required for most vehicle applications simply attaches to your truck bed tie downs
- Weatherproof which will protect tools and gear



Decked Tool Box

Constructed using injection molded, high-impact resin with galvanized steel and aluminum reinforcement

- Robust steel armored locking mechanism combined with driver side lock makes forced entry nearly impossible
- Molded, not welded, for a seamless lid and tub as well
- as overbuilt, moisture repelling, watertight architecture
- Anti-corrosion treated steel and aluminum hardware make for long-lasting durability

Optional aluminum step ladder for easier access



Truxedo Tonneau Mate



Mounts under a tonneau cover for added security
Universal design fits most full-size trucks with or without a tonneau cover

- Mounts to side of bed to allow for use of the entire truck bed floor
- Design allows for front, middle, or rear placement in the truck bed

Decked Drawer Accessories

- Optional accessories for Decked Drawer System
- Drawer dividers to improve organization
- D-Box toolbox maximizes drawer storage efficiency and organization



UWS Crossover Tool Box

- Connecting rod allows for convenient operation from driver or passenger side
- Widespread handles are easy to reach from either side of the truck
- ${\scriptstyle \bullet}$ Patented RigidCore foam-filled lids to maximize strength and prevent binding
- .058" extra-thick one-piece aluminum tub holds heavy tools and cargo
- Stainless steel lock handles for security and corrosion resistant operation
- Tool trays and built in screwdriver holders for easy organization
- MicroSeal gasket helps seal out moisture, dust and dirt



QAA Stainless Steel Side Fender Trim

- Constructed of premium quality 304 bright stainless steel
- Vast array of vehicle applications for a perfect fit
- Offered in full moon, 3/4 moon, and half moon applications
- Installed with 304 Stainless self tapping screws
- Custom patterns and pieces available





Amp Research BedXTender HD

• Newly designed with rounded rectangle tubes delivery maximum strength and rigidity

- Torque-resistant composite uprights
- Flip it out to gain extra 2 feet of bed length or flip in to secure smaller cargo
- Available in silver or black powder coat finish





Husky GearBox

 \bullet Perfect for storing loose items, reducing clutter and keeps vehicles clean and organized

- Engineered to specifically fit under the vehicle's rear seats
- Large capacity with removable dividers

• Manufactured using co-extruded materials consisting of a rigid durable substrate for strength and soft impact resistant to minimize cargo shifting

• Black textured finish for a factory look





Weather Tech[®]

WeatherTech Under Seat Storage System

• Custom-fit pickup storage bin fits underneath rear seat to keep essentials organized

- Easy to install no tools or drilling required
- Fits to the exact contours of application
- Built in dividers to keep everything organized
- Extremely durable

DU-HA

DuHa Storage Units

• Provides useful storage inside your truck cab to keep your gear organized

- Many models available in matching interior colors
- Store valuables safely out of sight
- Fits either under or behind your existing seats
- Constructed from heavy duty polyethylene
- Virtually indestructible and super easy to install

43



WeatherTech Digital Fit No-Drill Mud Flap • Patent pending QuickTurn hardened stainless steel fastening

Patent pending QuickTurn hardened stainless steel fastening system

- Mounts in minutes in most applications without the need for wheel or tire removal
- Contoured specifically for each application
- Molded from proprietary thermoplastic resin



Bushwacker Trail Armor

- Components transform and protect your vehicle
- Offer off-road durability and easy installation
- Custom style that stands up to tough use
- Components include: Hood Protector, Rear Corners, Rocker Panels, Sill Plates, Hood Scoop and other Accent Pieces





Pro Fit Road Sport Splash Guards

- Factory fit appearance
- Contoured for enhanced styling and full protection
- Guaranteed to be unbreakable down to -40F
- Complete with corrosion resistant mounting hardware
- ${\boldsymbol{\cdot}}$ Seven models fit virtually all of the popular vehicles on the road today



Husky Liner Custom Molded Mud Guards

• Excellent protection for your vehicle's exterior doors and quarter panels

- Developed using the latest in design technology
- Contour and form fit each specific vehicle's exterior fenders and designed for full tire tread coverage
- Manufactured from highly durable impact resistant thermoplastic to endure extreme weather conditions





Luverne Textured Rubber Tow Guards

- Convenient hitch-mounted system can be installed or removed as needed
- Full-width barrier offers a superior shield against rocks and other road debris
- \bullet 3/8" thick, recycled rubber flaps protect the trailer from unsightly damage
- Textured rubber surface hides scuffs and scratches to maintain a clean finish
- Easily clamps on any 2", 2-1/2" or 3" ball mount shank





Bushwacker Ultimate Bedrail and Tailgate Caps

- Protects bed and tailgate rail from the wear and tear of daily use
- Available in smooth finish, diamond finish or OE style
- Gives vehicle a finished factory look
- Installs quickly and easily with 3M tape
- Works with tonneau covers and campers Matching tailgate and front cap available
- **ICKER**
- Available with or without stake pocket cutouts



Wade Bed Caps and Tailgate Caps

- Protects bed and tailgate rail from the wear and tear of daily use
- Gives vehicle a finished factory look
- Installs quickly and easily with 3M tape
- Works with tonneau covers and campers
- Matching tailgate and front cap available
- Available with or without stake pocket cutouts





DeeZee Wrap Side Bed Caps

- Protects the top edge of your truck's bed
- Custom fit wraps around the rear corners of the bed for maximum protection
- Available with or without stake pocket holes cut out
- Offered in non-rusting brite tread aluminum or black



Steelcraft Tubular Bed Rails

- Unique oval shape tube with brilliant polished finish
- Easy upgrade of your truck with a simple bolt-on application
- Made of heavy-duty T304 stainless steel
- Flexible mounting system accommodates most stake pockets





Auto Ventshade Ventvisors

- Lets fresh air in and keeps rain out
- Allows fresh air to circulate removing stale air and odors
- Reduces interior wind noise and mirror fogging
- Custom made, precision engineered to fit each vehicle
- Smoke finish adds distinctive style
- Installs fast with pre-applied 3M mounting tape



Auto Ventshade Low Profile Ventvisors

- Lowest profile ventvisor on the market today
- Creates a factory-installed seamless appearance with subtle modern style Custom made, precision engineered to fit each vehicle
- Smoke finish adds distinctive style
- Installs fast with pre-applied 3M mounting tape



- Allows fresh air enjoyment with an original equipment look
- Quick and easy installation with no exterior tape needed
- Reduced wind noise and allow interior heat to escape, even when it is raining
- Made from the finest 3mm cast acrylic material available
- Available in light tint and dark tint



Auto Ventshade In-Channel Ventvisors

- Installs in window channel for a sleek, streamlined appearance
- Patented design enables easy installation and assured functionality
- Custom made, precision engineered to fit each vehicle
- Smoke finish adds distinctive style
- No exterior tape touches the vehicle



Auto Ventshade Chrome Ventvisors

- Lets fresh air in and keeps rain out
- Allows fresh air to circulate removing stale air and odors
- Reduces interior wind noise and mirror fogging
- Custom made, precision engineered to fit each vehicle
- Chrome finish to match vehicle's chrome trim for a consistent look
- Installs fast with pre-applied 3M mounting tape



EGR Window Visors

- Designed to promote fresh-air circulation throughout your vehicle • Fully-integrated, custom molded design allow for reduced window
- fogging
- Constructed of durable, scratch resistant, UV capped acrylic available in Dark Smoke or Matte Black
- · Easy, no tools necessary, installation of either classic Tape-on style or modern in-channel style



Auto Ventshade Bugflector II Bug Shield

High profile, wrap around design provides maximum hood, fender and windshield protection

- Sleek aerodynamic appearance
- Off-the-hood design allows for easy cleaning and waxing
- Custom-molded, rugged, durable acrylic
- Available in dark smoke
- Easy no drill installation



Auto Ventshade Chrome Bugflector II Bug Shield

High profile, wrap around design provides maximum hood, fender and windshield protection

Thick "OEM quality" chrome plated ABS matches vehicle's chrome trim for a consistent look

Off-the-hood design allows for easy cleaning and waxing

Easy no drill installation on many popular applications



Auto Ventshade Aeroskin II Bug Shield

 \bullet Contours and flush mounts for skin-tight fit to the hood with deflection for road hazards

- Custom style that stands up to tough use
- OEM matte black textured finsh
- Installs without drilling using 3M automotive-grade adhesive
- Precision engineered to perfectly fit your truck or SUV's hood



- Contours and flush mounts for skin-tight fit to the hood
- Sleek, stylish aerodynamic appearance
- Lowest profile on the market
- Unmatched protection for the hood
- Dark smoke finish
- Easy no drill installation



Auto Ventshade Chrome Aeroskin Bug Shield

- Contours and flush mounts for skin-tight fit to the hood
- Sleek, stylish aerodynamic appearance
- Lowest profile on the market
- Unmatched protection for the hood
- Chrome finish
- Easy no drill installation



Auto Ventshade Lighted Aeroskin

Contours and flush mounts for skin-tight fit to the hood with deflection for road hazards

- Only hood protector that offers amber LED marker lights for the edge of truck's hood
- Light bar consists of 5 amber LED marker lights that are powered by connecting to the vehicle's parking lights for a seamless integration

WeatherTech[®]



WeatherTech Digital Fit Front Floor Liners

- Digital laser measurements offer a consistently perfect fit
- · Protects vehicle interior from all types of wear and tear
- Advanced surfacing channels fluids into lower reservoir, away from shoes and clothing
- Proudly designed, engineered, and manufactured in the USA
- · Available in black, cocoa, tan or grey



WeatherTech Floor Liner HP

- Custom fit for your vehicle's make and model
- High-walled design helps contain messes of any kind
- Anti-skid nibs and underside texture keep FloorLiner HP in place
- Advanced rubber-like Thermoplatic Elastomer (TPE) compound
- won't break down in extreme weather environments • Tactile feel
- Retention systems and anti-skid texturing on the
- underside ensure placement without any shifting or sliding • Protects the bottom, front, back and sides of your vehicle's footwell



WeatherTech Cargo Liners

• Protects and preserves the cargo area from all types of wear and tear

- Custom molded specifically for your vehicle
- High outside lip helps contain spills in order to protect the cargo and truck carpet
- Skid resistant surface
- Proudly designed, engineered, and manufactured in the USA
- Available in black, cocoa, tan or grey



WeatherTech All Vehicle Mats (AVM)

Advanced, semi-universal Trim-to-Fit vehicle floor mats deliver superior coverage

- Constructed from advanced rubber-like Thermoplastic Elastomer (TPE) compound for a virtually odorless, latex-free material
- Stays flexible in the coldest of temperatures
- Features a tall outer ridge and reservoir to help trap fluids and debris from the vehicle's flooring
- Proudly designed, engineered, and manufactured in the USA
- Available in black, tan or grey





Husky Liners Classic Style Floor Liners

• Tray-like design contains spills while providing better coverage and protection than factory floor mats

 Tough and durable patented durable rubberized material is resistant to most chemicals and minimizes cargo shifting

- Custom fit designed using the latest in laser scanning technology
- Available for front and rear seats and cargo area
 Available in black, tan or grey



Husky Liners WeatherBeater Floor Liners

• Form-fit edge patented design gives your floor liner a finished look while keeping damaging spills off your doorsill and carpet

- Patented Nibs help prevent the liner from shifting
- ${\mbox{ \bullet }}$ Custom fit designed using the latest in laser scanning technology
- Available for front and rear seats and cargo area
- Available in black, tan or grey



Husky Liners X-act Contour Floor Liners

• Tough and durable patented rubberized material is resistant to most chemicals and minimizes cargo shifting

- Form-fit edge patented design gives your floor liner a finished look while keeping damaging spills off your doorsill and carpet
- Patented Nibs help prevent the liner from shifting
- Custom fit designed using the latest in laser scanning technology
- Available for front and rear seats in black and cocoa



Husky Liners Heavy Duty Floor Mats

- Provide year round carpet protection
- Vehicle specific custom fit design
- Extra thick driver's heel pad provides years of life
- Patented Nibs help prevent the floor mats from shifting
- High perimeter ridges contain spills and debris
- Guaranteed not to crack or break even in the most extreme conditions
- Available in black, tan or grey for front and rear seats





Covercraft Seat Saver Seat Covers

- Custom fit, easy on and easy off
- Stops UV rays to protect seat finish
- Heavy-duty polycotton drill weave
- Machine washable and dryer safe
- Overlapped double stitched seams
- Choose from 3 fabrics and 13 colors/patterns





Curt Seat Defender

• Fast and easy to install, remove, clean and store

• Universal design available in four sizes and four colors to protet bucket seats, bench seats, and cargo area in virtually any vehicle

Allow for side airbag deployment

• Dual sided construction with bottom layer that grips the seat and top layer defends against spills, dirt and more



Covercraft Evolution Car Cover

- High performance non-woven fabric
- Maximum UV protection and moisture resistant
- Soft inner layer for gentle protection on paint surfaces
- Breathable which allows any moisture or heat to escape
- Four layer thickness absorbs impacts to help protect the finish from
- nicks, dings, dents and scratches





Covercraft Carhartt Seat Saver Seat Cover

- Custom patterned seat cover, easy to install and remove
- Machine washable
- Applicable headrests and armrests included console cover included on bench seats
- Available in Carhartt Brown and Carhartt Gravel colors
- Heavy-duty protection with highly water-resistant, super durable fabric



Weathertech Seat Protector

- Water repellant seat protector with non-slip underside
- Semi-custom design to fit the size and type of vehicle
- Quick and easy installation, as well as easily removable for cleaning
- \bullet Polycotton twill fabric with an extra layer of nylon lining to further protect the seat



Fia Combination Winter Front and Bug Screen

- Promotes better fuel economy in the winter
- Promotes faster engine warm-up and interior heat
- Keeps diesel engines at optimum operating temperatures
- Protects radiator and grill from bugs and stones
- All weather heavy duty quilted vinyl for the winter and tear resistant heavy mesh screen for the summer

50



Rampage Tailgate Light Bar



Designed to fill the recessed space between the tailgate and the bumper

- Installs easily using durable 3M automotive grade adhesive foam tape
- \bullet Heavy gauge wiring with plug-in flat four hitch connector plugs into existing trailer hitch
- Waterproof
- 60" or 49" lengths

 \bullet 6 Function - reverse, running lights, brake lights, emergency hazards, and left/right turn signals



Arc Lighting Emergency Strobe Light Bar

• Tiny Monster LED 12" Mini Light Bar provides a quick and easy way to add 360 degree warning lights to your vehicle

- 8 Plug n Play / Serviceable LED Modules
- 26 Different Strobe Patterns available in Amber or Amber/White Split
- UV Resistant Polycarbonate Cover with Water and Dust Proof Seal



Pacer Hi-Five LED Cab Roof Lights

- Provides maximum visibility for your vehicle
- Adapts to curved and flat roofs
- Complete wire harness with quick wire connectors
- Available in amber or smoke lens
- Meets SAE specifications



Auto Ventshade Lighted Aerocab

- Custom-molded to match the curve of the vehicle's cab
- Features a light strip with 5 amber LED marker lights, easily powered by tapping into the vehicle's existing parking lights

 \bullet Made from tough Dura-Flex TPO with a textured matte black or color-match finish

• Easy installation using pre-installed 3M automotive grade adhesive







Arc Lighting Concept Series LED Bulbs

- Built-in LED driver with Advanced Temperature Regulation
- Combine revolutionary performance with innovative design
- Bulb head can be rotated 360 degrees for perfect beam pattern
- Similar in size to stock bulbs but capable of producing light three times brighter than stock halogen bulbs

Arc Lighting Xtreme Series LED Bulbs

 \bullet Xtreme series can produce 5x the light output of stock halogen bulbs and are brighter than a 35W HID system

- Designed to be as compact as stock bulbs to fit in even the tightest spaces compatible with both reflector and projector housings
- VacPipe vacuum heat pipe cooling technology pulls produced heat away from the circuit board
- Advanced Temperature Regulation ensures longevity of the cooling system from premature failure



««EXCALIBUR>

Excalibur Standard 1 Button Remote Start/Keyless Entry

Omega's ECHO 2-way technology gives real time alerts for all security and convenience functions

- State of the art vehicle security platform offers unsurpassed protection
- Up to 1,500' range
- Dual data ports auto detects protocol independently
- Includes 2 one button transmitters



Excalibur Standard 4 Button Remote Start/Keyless Entry

- Omega's ECHO 2-way technology gives real time alerts for all security and convenience functions
- ${\boldsymbol{\cdot}}$ State of the art vehicle security platform offers unsurpassed protection
- Up to 1,500' range
- Dual data ports auto detects protocol independently
- Includes 2 stylish four button transmitters



Omega Bypass Module

- Flashable 'all-in-one' Canbus immobilizer bypass
- Covers almost all available vehicle applications
- ${\scriptstyle \bullet}$ Interfaces with the vehicle's data networks
- Bypasses the immobilizer during remote start
- Provides doorlock control, door trigger, tach signal



Omega Plug N Play Remote Start

- Web programmable remote start solution
- Vehicle specific plug & play T-harness remote start solution
- Features '3XLOCK' remote start from factory transmitter
- Compatible with RF kit range extenders



Omega Plug N Play T-Harness

- Direct plug-in to any Excalibur starter
- Vehicle specific plug & play T-harness remote start solution
- Supports full security functionality
- Compatible with OLBLADEAL64 & OLMDBALL



- Keyless entry system with up to 500' range
- Trunk release option
- 3rd channel output
- 100% copper harnesses
- Includes 2 stylish four button transmitters





DIRECTED

VITAL

Avital Remote Start with Keyless Entry

- Four button: Lock, unlock, trunk release & remote start
- Virtual Tach eliminates the need for a tach wire in most installations
- D2D serial data port for Xpresskits
- Bitwriter programmable for configurations
- Superhet receiver (HX) for great range
- Two remotes with dedicated AUX outputs



DIRECTED

AVITAL

Avital One-Button Remote Start with Unlocking

- Two micro-sized one-button remote controls
- Virtual Tach eliminates the need for a tach wire in most installations
- D2D serial data port for Xpresskits
- Bitwriter programmable for configurations
- Unlock while running output for optional unlock-while-running feature
- Superhet receiver (HX) for great range



DIRECTED

Avital Keyless Entry System

- Two remotes with dedicated Lock and Unlock buttons
- · Lock, unlock, trunk release and Aux
- Door lock relays onboard





DIRECTED

Avital Transponder Bypass Modules

- Interface module for system installation
- Various Bypass solutions are available for specific makes and models of vehicles



Rostra Rostra Cruise Control

- Set your speed at the touch of a button
- Add on cruise control systems for Cars, Trucks & SUV's
- · Seamlessly blend into the vehicle's interior



Sophisticated technology makes it affordable to have an added dimension of safety

- Make backing up easier and less prone to accidents
- Integrated into rear view mirror, or monitor models





Trimax Razor Adjustable Aluminum Ball Mount

• 6", 8" or 12" Solid Polished Aluminum Adjustable Drop Locking Ball Mount

- Dual 2" and 2-5/16" Chrome Balls and Receiver Lock
- Adjusts in 1" Increments and locks into place
- Can be flipped and used as a drop or rise hitch



Trimax Univeral Coupler Lock

Universal Fit Coupler Locks with 1/2" or 9/16" Shackle

- Ballistic grade nylon housing absorbs hammer blows, protects against severe weather
- Extra security for unattended trailers
- Three models to fit all security needs



- Patented Universal Receiver Pin fits either 5/8" or 1/2"
- Machined from 100% Solid Stainless and/or Forged Steel
- Internal O-Ring and water tight cap helps to seal out dirt
- Large 1/2" Dual Lock lugs prevent false locking-Lock can't pop open



Trimax Coupler/Door Latch Lock

- Great for Trailer door latches, couplers and cargo boxes
- \bullet Easy 1/4 turn of key lock and unlock for maximum security
- Internal O-ring in lock body and weatherproof cap help seal out grime and corrosion
- Fits couplers up to 7/8" span



Pop & Lock Tailgate Locks

- Custom designed for easy installation
- Maximum security with stylish looks
- Blends in with existing handle for a smooth OE look
- ${\scriptstyle \bullet}$ UV resistant coating or custom chrome



Pilot Tailgate Locks



- High impact plastic bezel with factory look
- Locks the handle to keep tailgate from opening
- No drilling or cutting required
- Available for Chevy, GMC, Ford or Dodge
- Quick and easy installation




Mob Armor MobNetic Pro 90

- Unique double magnet mount for multipurpose use
- \bullet Instant docking for your smartphone or other device with effortless pan and 90° tilt adjustment
- Capable of mounting on any ferrous metal surface, or expand mounting location
 options with included Mob mounting discs
- 360° of rotation and 90° of tilt for optimal phone position

Mob Armor Mob Mount Switch

- Ultimate solution in smartphone holders
- Powder coat finish for durability and available in mutiple colors to suit your style
 Magnetic mounting option comes with a 90 lb pull neodymium magnet that can attach to any ferrous metal surface
- •Twist lock that can quickly and easily secure your device
- Various sizes to accomodate various size smartphones



Gasca Foam Cap Tape

- Economical seal between pickup truck caps and truck body side rails
- TP Series is cast on white paper
- TM Series is cast on mylar film
- Foam measures 3/16" in thickness



Gorilla Wheel Locks

- Performance engineered for maximum wheel security
- Case hardened steel and chrome plated for lasting beauty
- External Security Pattern makes them virtually impossible to remove without the matching key
- Tamper-resistant clamshell packaging



Daystar Leveling Kits

- ComfortRide TM Suspension Strut Spacer Kit
- High density progressive polyurethane
- Lifts vehicles without sacrificing ride quality or load-carrying capacity
- Easiest way to add 20"-22" wheels and increase ground clearance
- No metal-on-metal contact as with other leveling kits
- Top mount easy install design no special tools required for installation





Tite Lok Cap Clamps

- Constructed from high quality aluminum alloy built for long lasting service
- Used to secure pickup truck caps to truck body side rails
- Numerous applications available to fit any model or make



WeatherTech[®]



WeatherTech Golf Cart Mat

Provides full coverage for your golf cart's flooring in one easy to install piece

Made from the same durable, slip-resistant material as our popular

FloorLiner HP material - won't crack, curl or break down over time

Sculpted channel pattern designed to trap water and messes, which then flow off via drainage vents

Patented cleat cleaner for removing grass, mud and dirt from shoes easily





WeatherTech CupFone & Two View

• Cell Phone Holder that sits conveniently in your vehicle's cup holder

Designed using interchangeable base cups allowing you to customize
the perfect snug fit

Base allows phone to rotate 360°, adjustable for viewing from any seat position

- Phone holder tilts with full range of motion to allow proper angle of microphone and speakers
- Two View allows the option to view phone in the holder in either landscape or portrait view



WeatherTech TabletHolder

• Tablet stand fits your iPad, Amazon Fire, Samsung Galaxy Tab or virtually any tablet on the market

• Features an oversized, easy grip knob that rotates to change your viewing angle

- Tripod base features anti-skid rubber feet and a weight for stability
- Anti-slip material on both the holder face and holder hooks ensure your tablet stays safe and secure

• View in either portrait or landscape mode, with or without a charging cable



WeatherTech ComfortMat

• Engineered with ergonomics in mind, ComfortMat is 3/4" thick and helps alleviate body and joint aches from standing for long periods of time

- American-made interior foam material is strong enough to help prevent curling yet soft enough to help ease discomfort
- Available in Black, Tan or Grey to match your floors in
- three finishes: Carbon Fiber, Textured Stone and Bordered
- Slip-resistant ComfortMat features a beveled edge for safety, and textured surface and underside for add durability, traction and grip



WeatherTech DeskFone

Cell Phone Holder that sits conveniently right on your desktop - perfect for work or at home

- Tripod base design provides a stable foundation for your phone, so there's no wobbling or tipping over
- Phone holder tilts with full range of motion, so you can see your screen from any angle
- Open access design allows for easily charge your mobile phone while in the holder



WeatherTech CupCoffee

- CupCoffee holds your 14 oz or 24 oz YETI Rambler and similar sized, handled coffee cups securely in your vehicle's cup holder
- Curved outer lip makes placing and removing your Rambler effortless
- Can be adjusted to fit recreational vehicles-boats, golf carts and many other options
- Add the included StickySleeve and removable Coaster for even more stability



WeatherTech®



WeatherTech Child Car Seat Protector

• Provides protection against spills, crumbs and compression damage on your fabric or leather

• Shaped to ensure no interference with seatbelts with front flap that falls over the edge of the seat for extra coverage and anti-skid surface to prevent slipping and sliding

- Sturdy, durable design is built to last
- One size fits virtually any rear or forward-facing child car seat or booster with
- side flaps that are trimmable to custom-fit your area of protection



Weathertech Boot Tray

- Designed to funnel messes away from footwear
- Great solution for storing messy footwear
- Available in four colors: Black, Tan, Grey or Brown



Weathertech Cargo Tech

- Cargo containment system for your trunk
- Contains and organizes trunk cargo area
- Grippy underside prevents cargo from sliding



Weathertech Indoor/outdoor Mats

- Heavy duty non-slip mat for interior/exterior entry way
- Traps and contains fluids and dirt from foot traffic
- Available in four colors: Black, Tan, Grey or Brown



Weathertech Pet Barrier

- Keeps pets secure in vehicle behind your 2nd or 3rd row seats
- Adjustable and expandable
- Fastens securely to interior no tools or drilling required



WeatherTech Pet Ramp

- Help pets of any age to access vehicles and various household areas
- Ramp has a molded-in soft, textured rubber surface, to provide extra traction for your pet
 Designed with rubber feet on both ends, which help prevent the ramp from slipping/ sliding on both the ground and your vehicle
- Hinge end is flat when folded, allowing for easier storage
- Easy to operate simply unfold and place on vehicle/surface to be used



303 Protectant

- Renews the natural luster and texture of your tonneau cover
- Easy application, just spray on and wipe dry
- Keeps UV sensitive materials "like new" year after year
- Available in 2oz, 10oz, and 16 oz Sizes





Champion Seat Heaters

- Carbon fiber heating element
- Automatic dual temperature light switch
- Pads can be cut to length or notched for fitment
- Detachable heavy duty control module/relay
- \bullet Universal fit for most cars, trucks, SUV's, ATV's, motorcycles, boats and more

Weather Tech[®]



Weathertech TechCare

- Heavy duty floor mat cleaner and protector
- Dissolves grease and oil stains from floor mats

• Lifts and removes scuff marks and messes from floor mats without compromising the quality and finish

BEDRUG Bedrug Trackmat

- Measures a full 2' by 4' folds in half for easy storage
- Impact absorbing cushion saving your knees and back from the ground
- Water and stain resistant just like the padding used in life jackets
- Made from 3/4" closed cell foam fused with 100% polypropylene fibers



TRU**X**EDO

Truxedo Expedition Truck Luggage

- Rail-mounted cargo bag offers 8 cubic feet of extra storage space
- Easily installed and fits most full size truck beds
- Weather resistant cargo bag has plastic floor pan-
- els and inserts for customizable support and organization
- Heavy duty commercial grade fabric



Truxedo B-Light Bed Lighting System

• Under-rail truck bed lighting system illuminates entire bed with one switch conveniently mounted in cab or Battery option with no wiring - just peel, stick & go.

- Compatible with all makes and models of pickup trucks
- ${\scriptstyle \bullet}$ Contains 8 LED light pods with 6 LED bulbs in each
- Easy Installation
- Battery powered option can be mounted anywhere Boats, Campers, Toolboxes & Sheds

303 Protectant	Tonneau Protectant	58	Decked	Toolboxes
Access	Tonneau Covers	13	Decked	Truck Bed S
Airlift	Suspension	22	DeeZee	Bed Rail Ca
Amp Research	Bed Extenders	43	DEI	Remote Sta
Amp Research	Power Steps	35	Du-Ha	Storage Bo
Amp Research	Truck Steps	35	Excalibur	Remote Sta
ARC Lights	LED Headlight Bulbs	51	Extang	Tonneau Co
ARC Lights	Strobe Light Bars	51	Fia	Bug Screer
Aries	Nerf Bars	30	Gasca	Сар Таре
Aries	Running Boards	31	Gorilla	Wheel Lock
Aries	Side Steps	31	Husky Liners	Bed Mats
Auto Ventshade	Bug Shields	47	Husky Liners	Cargo Line
Auto Ventshade	Cab Roof Lights	51	Husky Liners	Floor Liners
Auto Ventshade	Window Visors	46	Husky Liners	Mud Guard
Avital	Remote Starts	53	Husky Liners	Storage Bo
B&W	5th Wheel Hitches	18	Husky Liners	Wheel Well
B&W	Gooseneck Hitches	20	Lund	Fender Flar
B&W	Hitch Accessories	19,20	Lund	Nerf Bars
Backrack	Cab Protection	40	Luverne	Mud Guard
Bak	Tonneau Covers	10,11	Luverne	Nerf Bars
Bedrug	Bed Mats	39	Luverne	Side Steps
Bedrug	Bedliners	39	Mob Armor	Phone Mou
Bedrug	Mats	58	N-Fab	Bumpers
Bushwacker	Bed Rail Caps	45	N-Fab	Nerf Bars
Bushwacker	Fender Flares	37	N-Fab	Running Bo
Bushwacker	Rocker Guards	44	N-Fab	Side Steps
CargoGlide	Truck Bed Storage	41	NuVue	Mud Guard
CARR	Truck Steps	35	Omega	Remote Sta
Champion	Seat Heaters	58	Pacer	Cab Roof Li
CIPA	Towing Mirrors	21	Pilot	Tailgate Loo
Covercraft	Car Covers	50	Pop & Lock	Tailgate Loo
Covercraft	Seat Covers	50	QAA	Fender Trin
Curt	Hitches	14	Rampage	Tailgate Lig
Curt	Seat Covers	50	Raptor	Nerf Bars
Curt	5th Wheel Hitches	15	Raptor	Running Bo
Curt	Bike Racks	17	Raptor	Side Steps
Curt	Cargo Carriers	17	Retrax	Tonneau Co
Curt	Gooseneck Hitches	15	Rhino-Rack	Bike Racks
Curt	Hitch Accessories	16,17	Rhino-Rack	Kayak Carri
Curt	Weight Distribution	17	Rhino-Rack	Roof Racks
Curt	Wiring	16	Rostra	Backup Ca
Daystar	Leveling Kits	55	Rostra	Cruise Con

	100100//C3	74
	Truck Bed Storage	42
	Bed Rail Caps	45
	Remote Starts	53
	Storage Boxes	43
	Remote Starts	52
	Tonneau Covers	5,6
	Bug Screens	50
	Сар Таре	55
	Wheel Locks	55
s	Bed Mats	38
s	Cargo Liners	49
s	Floor Liners	49
s	Mud Guards	44
s	Storage Boxes	43
s	Wheel Well Liners	38
	Fender Flares	37
	Nerf Bars	36
	Mud Guards	44
	Nerf Bars	27
	Side Steps	27
	Phone Mounts	55
	Bumpers	29
	Nerf Bars	28,29
	Running Boards	29
	Side Steps	29
	Mud Guards	44
	Remote Starts	52
	Cab Roof Lights	51
	Tailgate Locks	54
	Tailgate Locks	54
	Fender Trim	42
	Tailgate Light Bars	51
	Nerf Bars	33
	Running Boards	32,33
	Side Steps	33
	Tonneau Covers	12
	Bike Racks	41
	Kayak Carriers	41
	Roof Racks	41
	Backup Cameras	53
	Cruise Controls	53

Rugged Liner	Bedliners	38
Rugged Liner	Wheel Well Liners	38
Steelcraft	Bed Rails	45
Steelcraft	Bumpers	24
Steelcraft	Grille Guards	26
Steelcraft	Nerf Bars	23,24
Steelcraft	Running Boards	25
Stromberg Carlson	5th Wheel Tailgates	21
Timbren	Suspension	21
Tite Lok	Cap Clamps	55
Trimax	Ball Mounts	54
Trimax	Locks	54
Truxedo	Ladder Racks	4
Truxedo	Lights	58
Truxedo	Tonneau Covers	3,4
Truxedo	Toolboxes	42
Truxedo	Truck Luggage	58
Undercover	Storage	7
Undercover	Tonneau Covers	7,8,9
UWS	Toolboxes	42
Wade	Bed Rail Caps	45
WeatherTech	Bedliners	39
WeatherTech	Car Care	58
WeatherTech	Cargo Liners	48
WeatherTech	Child Seat Protector	57
WeatherTech	Coffee Cup Holders	56
WeatherTech	CupFone	56
WeatherTech	DeskFone	56
WeatherTech	Floor Liners	48
WeatherTech	Golf Cart Mat	56
WeatherTech	Mats	56,57
WeatherTech	Mud Guards	44
WeatherTech	Pet Accessories	57
WeatherTech	Seat Covers	50
WeatherTech	Storage Boxes	43
WeatherTech	TabletHolder	56
WeatherTech	Truck Steps	35
WeatherTech	Window Visors	46
Westin	Grille Guards	34
Westin	Nerf Bars	34
Westin	Running Boards	34





75sunny.com | 800-757-8669